

CHAPTER 8

Distributions to shareholders: Dividends and share repurchases

- Theories of investor preferences
- Signaling effects
- Residual model
- Dividend reinvestment plans
- Stock dividends and stock splits
- Stock repurchases

14-1

What is dividend policy?

- The decision to pay out earnings versus retaining and reinvesting them.
- Dividend policy includes
 - High or low dividend payout?
 - Stable or irregular dividends?
 - How frequent to pay dividends?
 - Announce the policy?

14-2

Do investors prefer high or low dividend payouts?

- Three theories of dividend policy:
 - Dividend irrelevance: Investors don't care about payout.
 - Bird-in-the-hand: Investors prefer a high payout.
 - Tax preference: Investors prefer a low payout.

14-3



Dividend irrelevance theory

- Investors are indifferent between dividends and retention-generated capital gains. Investors can create their own dividend policy:
 - If they want cash, they can sell stock.
 - If they don't want cash, they can use dividends to buy stock.
- Proposed by Modigliani and Miller and based on unrealistic assumptions (no taxes or brokerage costs), hence may not be true. Need an empirical test.
- Implication: any payout is OK.

14-4



Bird-in-the-hand theory

- Investors think dividends are less risky than potential future capital gains, hence they like dividends.
- If so, investors would value high-payout firms more highly, i.e., a high payout would result in a high P_0 .
- Implication: set a high payout.

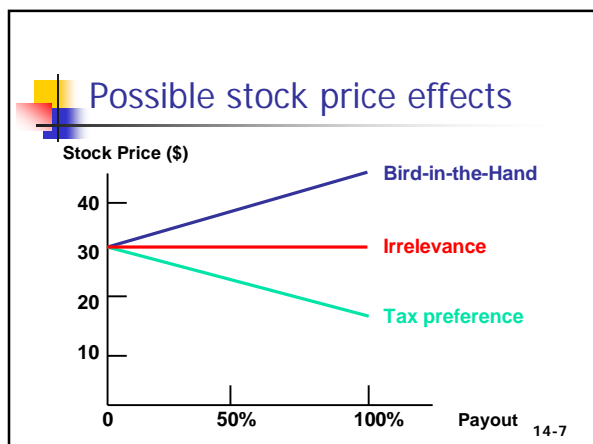
14-5

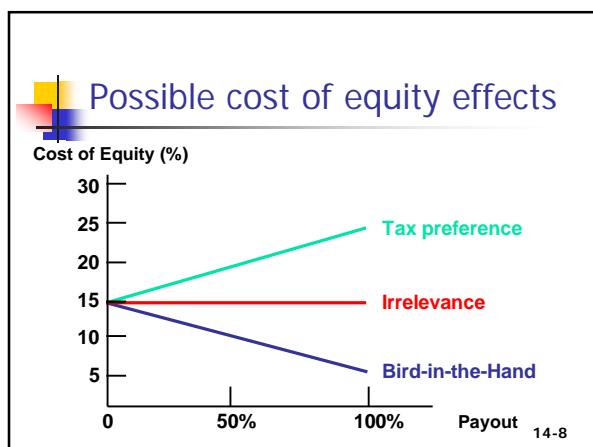


Tax Preference Theory

- Retained earnings lead to long-term capital gains, which are taxed at lower rates than dividends: 20% vs. up to 38.6%. Capital gains taxes are also deferred.
- This could cause investors to prefer firms with low payouts, i.e., a high payout results in a low P_0 .
- Implication: Set a low payout.

14-6






Which theory is most correct?

- Empirical testing has not been able to determine which theory, if any, is correct.
- Thus, managers use judgment when setting policy.
- Analysis is used, but it must be applied with judgment.

14-9



What's the "information content," or "signaling," hypothesis?

- Managers hate to cut dividends, so they won't raise dividends unless they think raise is sustainable. So, investors view dividend increases as signals of management's view of the future.
- Therefore, a stock price increase at time of a dividend increase could reflect higher expectations for future EPS, not a desire for dividends.

14-10



What's the "clientele effect"?

- Different groups of investors, or clienteles, prefer different dividend policies.
- Firm's past dividend policy determines its current clientele of investors.
- Clientele effects impede changing dividend policy. Taxes & brokerage costs hurt investors who have to switch companies.

14-11



What is the "residual dividend model"?

- Find the retained earnings needed for the capital budget.
- Pay out any leftover earnings (the residual) as dividends.
- This policy minimizes flotation and equity signaling costs, hence minimizes the WACC.

14-12



Residual dividend model

$$\text{Dividends} = \text{Net Income} - \left[\left(\frac{\text{Target equity ratio}}{\text{ratio}} \right) \times \left(\frac{\text{Total capital budget}}{\text{budget}} \right) \right]$$

- Capital budget - \$800,000
- Target capital structure - 40% debt, 60% equity
- Forecasted net income - \$600,000
- How much of the forecasted net income should be paid out as dividends?

14-13



Residual dividend model: Calculating dividends paid

- Calculate portion of capital budget to be funded by equity.
 - Of the \$800,000 capital budget, $0.6(\$800,000) = \$480,000$ will be funded with equity.
- Calculate excess or need for equity capital.
 - With net income of \$600,000, there is more than enough equity to fund the capital budget. There will be $\$600,000 - \$480,000 = \$120,000$ left over to pay as dividends.
- Calculate dividend payout ratio
 - $\$120,000 / \$600,000 = 0.20 = 20\%$

14-14



Residual dividend model: What if net income drops to \$400,000? Rises to \$800,000?

- If NI = \$400,000 ...
 - Dividends = $\$400,000 - (0.6)(\$800,000) = -\$80,000$.
 - Since the dividend results in a negative number, the firm must use all of its net income to fund its budget, and probably should issue equity to maintain its target capital structure.
 - Payout = $\$0 / \$400,000 = 0\%$
- If NI = \$800,000 ...
 - Dividends = $\$800,000 - (0.6)(\$800,000) = \$320,000$.
 - Payout = $\$320,000 / \$800,000 = 40\%$

14-15

How would a change in investment opportunities affect dividend under the residual policy?

- Fewer good investments would lead to smaller capital budget, hence to a higher dividend payout.
- More good investments would lead to a lower dividend payout.

14-16

Comments on Residual Dividend Policy

- Advantage - Minimizes new stock issues and flotation costs.
- Disadvantages - Results in variable dividends, sends conflicting signals, increases risk, and doesn't appeal to any specific clientele.
- Conclusion - Consider residual policy when setting target payout, but don't follow it rigidly.

14-17

What's a "dividend reinvestment plan (DRIP)"?

- Shareholders can automatically reinvest their dividends in shares of the company's common stock. Get more stock than cash.
- There are two types of plans:
 - Open market
 - New stock

14-18



Open Market Purchase Plan

- Dollars to be reinvested are turned over to trustee, who buys shares on the open market.
- Brokerage costs are reduced by volume purchases.
- Convenient, easy way to invest, thus useful for investors.

14-19



New Stock Plan

- Firm issues new stock to DRIP enrollees (usually at a discount from the market price), keeps money and uses it to buy assets.
- Firms that need new equity capital use new stock plans.
- Firms with no need for new equity capital use open market purchase plans.
- Most NYSE listed companies have a DRIP. Useful for investors.

14-20



Setting Dividend Policy

- Forecast capital needs over a planning horizon, often 5 years.
- Set a target capital structure.
- Estimate annual equity needs.
- Set target payout based on the residual model.
- Generally, some dividend growth rate emerges. Maintain target growth rate if possible, varying capital structure somewhat if necessary.

14-21



Stock Repurchases

- Buying own stock back from stockholders
- Reasons for repurchases:
 - As an alternative to distributing cash as dividends.
 - To dispose of one-time cash from an asset sale.
 - To make a large capital structure change.

14-22



Advantages of Repurchases

- Stockholders can tender or not.
- Helps avoid setting a high dividend that cannot be maintained.
- Repurchased stock can be used in takeovers or resold to raise cash as needed.
- Income received is capital gains rather than higher-taxed dividends.
- Stockholders may take as a positive signal--management thinks stock is undervalued.

14-23



Disadvantages of Repurchases

- May be viewed as a negative signal (firm has poor investment opportunities).
- IRS could impose penalties if repurchases were primarily to avoid taxes on dividends.
- Selling stockholders may not be well informed, hence be treated unfairly.
- Firm may have to bid up price to complete purchase, thus paying too much for its own stock.

14-24



Stock dividends vs. Stock splits

- Stock dividend: Firm issues new shares in lieu of paying a cash dividend. If 10%, get 10 shares for each 100 shares owned.
- Stock split: Firm increases the number of shares outstanding, say 2:1. Sends shareholders more shares.

14-25



Stock dividends vs. Stock splits

- Both stock dividends and stock splits increase the number of shares outstanding, so "the pie is divided into smaller pieces."
- Unless the stock dividend or split conveys information, or is accompanied by another event like higher dividends, the stock price falls so as to keep each investor's wealth unchanged.
- But splits/stock dividends may get us to an "optimal price range."

14-26



When and why should a firm consider splitting its stock?

- There's a widespread belief that the optimal price range for stocks is \$20 to \$80. Stock splits can be used to keep the price in this optimal range.
- Stock splits generally occur when management is confident, so are interpreted as positive signals.
- On average, stocks tend to outperform the market in the year following a split.

14-27
