Programming techniques

Week 3: Pointers and Dynamic Memory

1/2014

Week 3

Pointers and Dynamic Memory

- What are pointers
- Why dynamically allocate memory
- How to dynamically allocate memory
 - What about deallocation?
- Walk through pointer exercises

- In C++, a pointer is just a different kind of variable.
- This type of variable points to another variable or object
 - (i.e., it is used to store the memory address of another variable nor an object).
 - Such pointers must first be defined and then initialized.
 - Then, they can be manipulated.

- A pointer variable is simply a new type of variable.
 - Instead of holding an int, float, char, or some object's data....it holds an address.
 - A pointer variable is assigned memory.
 - the contents of the memory location is some address of another "variable".
 - Therefore, the value of a pointer is a memory location.

We can have pointers to (one or more)

- integers
- floating point types
- characters
- structures
- objects of a class

Each represents a different type of pointer

- □ We define a pointer to an integer by:
 - int * ptr; //same as int *ptr;
- Read this variable definition from *right to left:*
 - ptr is a pointer (that is what the * means) to an integer.
 - this means ptr can contain the address of some other integer

- At this point, you may be wondering why pointers are necessary.
- They are essential for allowing us to use data structures that grow and shrink as the program is running.
 - after midterm time we will learn how to do this...with *linked lists*
 - We are no longer stuck with a fixed size array throughout the lifetime of our program.

But first,

- we will learn that pointers can be used to allow us to set the size of an array at run-time versus fixing it at compilation time;
- if an object is a list of names...then the size of that list can be determined dynamically while the program is running.
- This cannot be accomplished in a user friendly way with simple arrays!

Defining Pointers

- So, what are the data types for the following variables? int *ptr1, obj1; //watch out! char *ptr2, *ptr3; float obj2, *ptr4;
- What are their initial values (if local variables)? -- yes, garbage --

Defining Pointers

- The best initial value for a pointer is
 - zero (address zero),
 - also known as NULL (this is a #define constant in the iostream library for the value zero!)
 - The following accomplish the same thing:
 - int *ptr1 = NULL;
 - int *ptr2 = 0;
 - int *ptr3 (0);

Defining Pointers

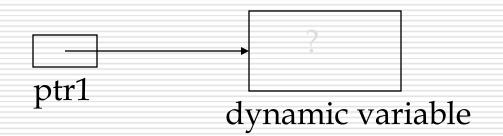
- You can also initialize or assign the address of some other variable to a pointer,
 - using the address-of operator
 - int variable;
 - int *ptr1 = &variable;

Allocating Memory

□ Now the interesting stuff!

- You can allocate memory dynamically (as our programs are running)
 - and assign the address of this memory to a pointer variable.

int *ptr1 = new int;



int *ptr1 = new int;

The diagram used is called a

- pointer diagram
- it helps to visualize what memory we have allocated and what our pointers are referencing
- notice that the dynamic memory allocated is of size int in this case
- and, its contents is uninitialized
- new is an operator and supplies back an address of the memory set allocated

Dereferencing

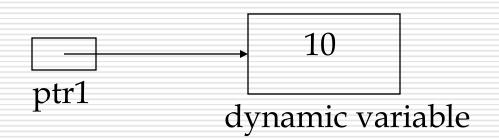
- Ok, so we have learned how to set up a pointer variable to point to another variable or to point to memory dynamically allocated.
- But, how do we access that memory to set or use its value?
- By **<u>dereferencing</u>** our pointer variable:

*ptr1 = 10;

Dereferencing

□ Now a complete sequence:

- int *ptr1;
 ptr1 = new int;
 *ptr1 = 10;
 ...
- cout <<*ptr1; //displays 10</pre>



Deallocating

Once done with dynamic memory,

- we must deallocate it
- C++ does not require systems to do "garbage collection" at the end of a program's execution!
- We can do this using the delete operator: delete ptr1;

this does <u>not</u> delete the pointer variable!

Deallocating

□ Again:

this does not delete the pointer variable!

- Instead, it deallocates the memory referenced by this pointer variable
 - It is a no-op if the pointer variable is NULL
 - It does not reset the pointer variable
 - It does not change the contents of memory
 - Let's talk about the ramifications of this...

But, you may be wondering:

- Why allocate an integer at run time (dynamically) rather than at compile time (statically)?
- The answer is that we have now learned the mechanics of how to allocate memory for a single integer.
- □ Now, let's apply this to arrays!

□ By allocating arrays dynamically,

- we can wait until run time to determine what size the array should be
- the array is still "fixed size"...but at least we can wait until run time to fix that size
- this means the size of a dynamically allocated array can be a <u>variable</u>!!

□ First, let's remember what an array is:

- the name of an array is a constant address to the first element in the array
- So, saying char name[21]; means that name is a constant pointer who's value is the address of the first character in a sequence of 21 characters

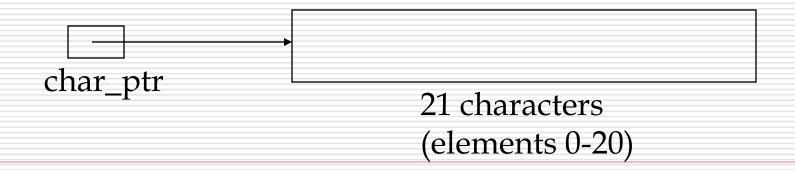
- □ To dynamically allocate an array
 - we must define a pointer variable to contain an address of the element type
- For an array of characters we need a pointer to a char:

char *char_ptr;

For an array of integers we need a pointer to an int:

int *int_ptr;

Next, we can allocate memory and
examine the pointer diagram:
int size = 21; //for example
char *char_ptr;
char_ptr = new char [size];



□ Some interest thoughts:

- the pointer diagram is <u>identical</u> to the pointer diagram for the statically allocated array discussed earlier!
- therefore, we can access the elements in the <u>exact same way</u> we do for any array: char_ptr[index] = `a'; //or cin.get(char ptr,21,'\n');

- The only difference is when we are finally done with the array,
 - we must deallocate the memory:

It is best, after doing this to say: char_ptr = NULL;

- One of the common errors we get
 - once allocating memory dynamically
 - is a segmentation fault
 - it means you have <u>accessed memory that is</u> <u>not yours</u>,
 - □ you have dereferenced the null pointer,
 - you have stepped outside the array bounds,
 - or you are accessing memory that has already been deallocated

In Review

- On the board, let's walk through examples of the following:
 - allocating an array of integers dynamically
 - deallocating that array
 - writing a loop to set the values
 - now, allocate an array of video-structures dynamically
 - Show how you'd access the 3rd title

Pointer Arithmetic

□ When we use the subscript operator,

- pointer arithmetic is really happening
- this means the following are equivalent:
 ptr1[3] == *(ptr1+3)
- This means the subscript operator <u>adds</u> the value of the index to the starting address and then dereferences the quantity!!!

For Next Time

□ Next time we will discuss:

- more about pointers
- integrating pointers and classes