



Project Management

- ***** Concept
- ***** Planning Steps
- **❖** Tool for Project Management
- **❖** Notes



Concepts

- Project is implementation tasks on the limited time with objects and request a commitment of many skills and many resources.
- Project is understanding "This is a combination between resources and non-resources, which operate together in the temporary organization to archive objects".
- Project always is many objects, and project will finish successfully when they are archived any time. Therefore, project must have timeline.

***** Category of Projects

- > By the objects of projects
- > By the project scope
- > By the project fields
- > By the capital to invest
- > By the scale of projects

Concepts

Project is the process to plan, time, resources and monitoring of project development in order to ensure the project finish successfully on time with money approval and archive the technical requirements, qualities, quantities by applying the best conditions and methods

***** Project Timeline

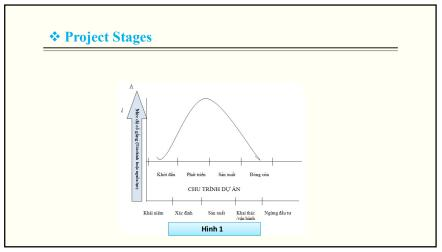
Project Timeline is the time from project start to finish

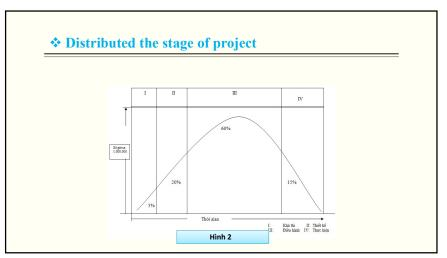


International gateway project Lạch Huyện – Hải Phòng Start time: 07/2015 Finish: 2019

* Project vs. Program

- > Project vs. Program are not the same. It's depended on the fields
- > Project usually used on the construction, public transport and manufacturing
- > Program usually used on the aviation, electronics
- Moreover, program is used in a broader sense, is highly focused on activity and does not require time constraints. However, a program may include several projects.





Quality work guarantee

Project tasks

- ➤ Dependent and independent tasks
- > The constrains between the tasks and time
- > Quality works are guaranteed

Project Management

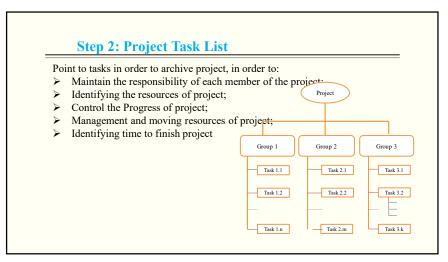
- ***** Concepts
- **❖** Planning steps
- ***** Tool for Project Management
- **❖** Notes

12



Step 1: Setting basic information

- > Project Description
- Project Objects
- > Project results
- > Time
- > Customer
- ➤ Third Party
- > Team and role of members of team
- > Information effective to project planning



Step 3: Identify Milestones of project Is to mark the completion of important components of the project Tháng 3/2016 BAN GIAO BEN GIAO NIÁ PHÓ TM PNI , PNI BEN GIAO NIÁ PHÓ TM PNI PNI BEN GIAO NIÁ PHÓ TM PNI PNI BEN GIAO NIÁ PHÓ TM PNI PNI BEN GIAO NIÁ PNI BEN GIA

Step 4: Identify timeline for each task of project

- > Calculate the complete time for each task
- > Having the backup time
- > Break down the task into small groups to determine the exact working time



Step 5: Organization tasks of project

- Optimization tasks when project implementationIdentify the relationship among tasks of project



NỘI DUNG QUẢN LÝ DỰ ÁN

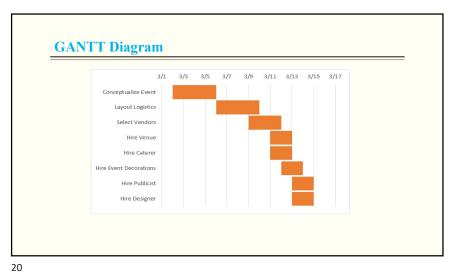
- **❖** Concepts
- **❖** Planning steps
- ***** Tool for Project Management
- **❖** Notes

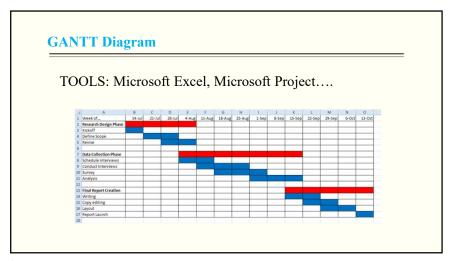


GANTT Diagram

- What task, resources in ProjectsWho is responsibility with tasks
- ➤ When the task start and finish.

TASK	START		END
	DATE	DURATION	DATE
Conceptualize Event	3/1	5	6-Mar
Layout Logistics	3/6	3	9-Mar
Select Vendors	3/8	2	11-Mar
Hire Venue	3/10	1	12-Mar
Hire Caterer	3/11	1	13-Mar
Hire Event Decorations	3/11	3	14-Mar
Hire Publicist	3/13	2	12-Mar
Hire Designer	3/14	2	12-Mar



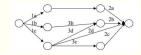


Network Diagram

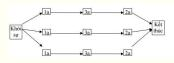
- ➤ Network Diagram (PERT Program Evaluation and Review Technique, Network Diagram)
- ➤ Network Diagram point to the dependency among different task in the project.
 - Tasks (CV): the task to do
 - Events: the task result
- > Relationship between tasks
 - Have the previous CV, no following CV
 - Have the following CV, no previous CV
 - Have Previous and following CV

Network Diagram

- 2 types:AOA: Arrows indicate tasks and buttons indicate events

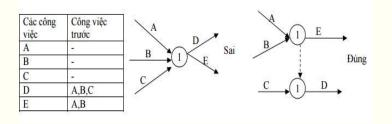


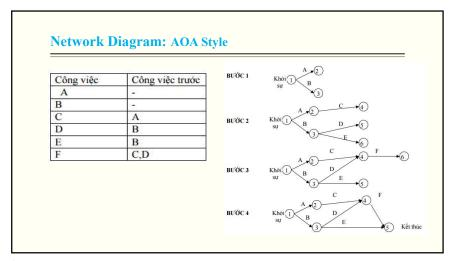
• AON: Task indicate on nodes

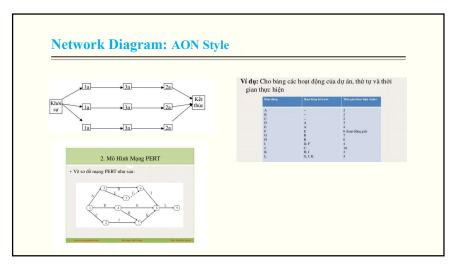


Network Diagram: AOA Style

24







Critical Path (Duong GANT)

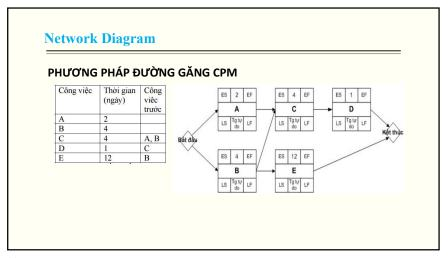
- > Critical path is the longest path through the network from start to finish through critical task.
- > Critical task is the tasks with reserve time (free time) equal 0. Mean that the tasks are fix time.
- Meaning: the length of the critical path on the time axis, which is the shortest possible time for the project to complete as planned, i.e. the time to complete the project..

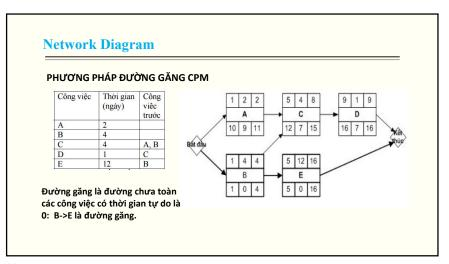
Network Diagram

Critical Path CPM



- ➤ ES: Early Start
- > EF: Early Finish
- LS: Late Start
- ➤ LF: Late Finish:
- ➤ Tg: Complete time





Project Management

- ***** Concepts
- **❖** Planning steps
- ***** Tool for Project Management
- **Notes**



❖ Notes

32

- ➤ Attention to detail
- > Assignment task to each member based on experiment and knowledge
- Finance and different resources
- Documents by progress of project
 The roles of members: Project Manager, manager, financer
- ➤ Microsoft Project Software

